

# RF HIGH FREQUENCY CHIP MONOLITHIC CERAMIC CAPACITOR GQM22M5C2H3R6BB01\_ (1111, C0G, 3.6pF, 500Vdc)

\_: packaging code

**Reference Sheet** 

### 1.Scope

This product specification is applied to RF High Frequency Chip Monolithic Ceramic Capacitor used for RF High frequency Electronic equipment.

#### 2.MURATA Part NO. System

| (Ex.) | GQM | 22                   | М                  | 5C                                | 2H                     | 3R6                       | В                           | B01                         | L                    |
|-------|-----|----------------------|--------------------|-----------------------------------|------------------------|---------------------------|-----------------------------|-----------------------------|----------------------|
|       |     | (1)L/W<br>Dimensions | (2)T<br>Dimensions | (3)Temperature<br>Characteristics | (4)DC Rated<br>Voltage | (5)Nominal<br>Capacitance | (6)Capacitance<br>Tolerance | (7)Murata's<br>Control Code | (8)Packaging<br>Code |

#### 3. Type & Dimensions



(Unit:mm)

1

| (1)-1 L | (1)-2 W | (2) T    | е        | g        |
|---------|---------|----------|----------|----------|
| 2.8±0.5 | 2.8±0.4 | 1.15±0.2 | 0.3 min. | 1.0 min. |

#### 4.Rated value

| \ /                           | (3) Temperature Characteristics<br>(Public STD Code):C0G(EIA) |                     |             | (6)<br>Capacitance | Specifications and Test<br>Methods |  |
|-------------------------------|---------------------------------------------------------------|---------------------|-------------|--------------------|------------------------------------|--|
| Temp. coeff<br>or Cap. Change | Temp. Range<br>(Ref.Temp.)                                    | DC Rated<br>Voltage | Capacitance | Tolerance          | (Operationg<br>Temp. Range)        |  |
| 0±30 ppm/°C                   | 25 to 125 °C<br>(25 °C)                                       | 500 Vdc             | 3.6 pF      | ±0.1 pF            | -55 to 125 °C                      |  |

5.Package

| mark | (8) Packaging                | Packaging Unit |
|------|------------------------------|----------------|
| L    | φ180mm Reel<br>EMBOSSED W8P4 | 1000 pcs./Reel |
| K    | φ330mm Reel<br>EMBOSSED W8P4 | 4000 pcs./Reel |

Product specifications in this catalog are as of Jan.30,2013,and are subject to change or obsolescence without notice. Please consult the approval sheet before ordering.

Please read rating and !Cautions first.

# ■ SPECIFICATIONS AND TEST METHODS

| No | Ite                                           | em                        | Specification                                                      | T                                                                                                                                                                                                                                                                                                                                                                                                                                                                                                                                                            |                                            |                                                                                                                                                          | Test Method                                                                                                                                                                                          |
|----|-----------------------------------------------|---------------------------|--------------------------------------------------------------------|--------------------------------------------------------------------------------------------------------------------------------------------------------------------------------------------------------------------------------------------------------------------------------------------------------------------------------------------------------------------------------------------------------------------------------------------------------------------------------------------------------------------------------------------------------------|--------------------------------------------|----------------------------------------------------------------------------------------------------------------------------------------------------------|------------------------------------------------------------------------------------------------------------------------------------------------------------------------------------------------------|
|    | Operating<br>Temperature                      |                           | 5C : -55°C to 125°C                                                | Reference Temperature : 25°C                                                                                                                                                                                                                                                                                                                                                                                                                                                                                                                                 |                                            |                                                                                                                                                          |                                                                                                                                                                                                      |
| 2  | 2 Rated Voltage                               |                           | See the previous pages.                                            | The rated voltage is defined as the maximum voltage whi be applied continuously to the capacitor. When AC voltage is superimposed on DC voltage, V <sup>P-P</sup> or whichever is larger, should be maintained within the rated range.                                                                                                                                                                                                                                                                                                                       |                                            | usly to the capacitor. superimposed on DC voltage, V <sup>P-P</sup> or V <sup>O-P</sup> ,                                                                |                                                                                                                                                                                                      |
|    | Appearance                                    |                           | No defects or abnormalities.                                       |                                                                                                                                                                                                                                                                                                                                                                                                                                                                                                                                                              | sual insped                                |                                                                                                                                                          |                                                                                                                                                                                                      |
| 4  | Dimension                                     |                           | Within the specified dimensions.                                   | Us                                                                                                                                                                                                                                                                                                                                                                                                                                                                                                                                                           | sing calipe                                | rs.                                                                                                                                                      |                                                                                                                                                                                                      |
|    | Dielectric Stre                               | ength                     | No defects or abnormalities.                                       | is a                                                                                                                                                                                                                                                                                                                                                                                                                                                                                                                                                         | applied be                                 | tween t                                                                                                                                                  | observed when 250% of the rated voltage the terminations for 1 to 5 seconds, oldischarge current is less than 50mA.                                                                                  |
|    | Insulation<br>Resistand                       | ce                        | More than 10,000MΩ                                                 | The insulation resistance should be measured with a DC not exceeding the rated voltage at 25°C and 75%RH max and within 2 minutes of charging, provided the charge/discurrent is less than 50mA.                                                                                                                                                                                                                                                                                                                                                             |                                            | ated voltage at 25°C and 75%RH max.<br>s of charging, provided the charge/discharge<br>50mA.                                                             |                                                                                                                                                                                                      |
| 7  | Capacitance                                   |                           | Within the specified tolerance.  30pFmin.: Q≧1400                  |                                                                                                                                                                                                                                                                                                                                                                                                                                                                                                                                                              |                                            |                                                                                                                                                          | should be measured at 25°C at the frequency in the table.                                                                                                                                            |
| 0  | α                                             |                           | 30pFmax.: Q≧800+20C                                                |                                                                                                                                                                                                                                                                                                                                                                                                                                                                                                                                                              | Item                                       | Char.                                                                                                                                                    | 5C<br>(1000pF and below)                                                                                                                                                                             |
|    |                                               |                           | C:NominalCapacitance (pF)                                          | 1 -                                                                                                                                                                                                                                                                                                                                                                                                                                                                                                                                                          | Frequency                                  |                                                                                                                                                          | 1±0.1MHz                                                                                                                                                                                             |
|    |                                               |                           | , , ,                                                              | 1 -                                                                                                                                                                                                                                                                                                                                                                                                                                                                                                                                                          | Voltage                                    |                                                                                                                                                          | 0.5 to 5Vrms                                                                                                                                                                                         |
| Ļ  | 0 "                                           | I <del>-</del> .          | MCI : II A A                                                       | -                                                                                                                                                                                                                                                                                                                                                                                                                                                                                                                                                            |                                            |                                                                                                                                                          | J                                                                                                                                                                                                    |
| 9  | Capacitance<br>Temperature<br>Characteristics | Temperature<br>Coefficent | Within the specified tolerance.(Table A-1)                         | The capacitance change sholud be measured after 5 min. at each specified temp. stage.  The temperature coefficient is determind using the capacitance measured in step 3 as a reference.  When cycling the temperature sequentially from step 1 through 5 the capacitance should be within the specified tolerance for the temperature coefficient and capacitance change as Table A-1.  The capacitance drift is caluculated by dividing the differences between the maximum and minimum measured values in the step 1,3 and 5 by the cap. value in step 3. |                                            | b. stage. efficient is determind using the capacitance as a reference. mperature sequentially from step 1 through 5                                      |                                                                                                                                                                                                      |
|    |                                               | Capacitance<br>Drift      | Within ±0.2% or ±0.05pF<br>(Whichever is larger.)                  |                                                                                                                                                                                                                                                                                                                                                                                                                                                                                                                                                              |                                            | ft is caluculated by dividing the differences num and minimum measured values in the                                                                     |                                                                                                                                                                                                      |
|    |                                               |                           |                                                                    |                                                                                                                                                                                                                                                                                                                                                                                                                                                                                                                                                              | Step                                       |                                                                                                                                                          | Temperature(°C)                                                                                                                                                                                      |
|    |                                               |                           |                                                                    |                                                                                                                                                                                                                                                                                                                                                                                                                                                                                                                                                              | 1                                          |                                                                                                                                                          | 25±2                                                                                                                                                                                                 |
|    |                                               |                           |                                                                    |                                                                                                                                                                                                                                                                                                                                                                                                                                                                                                                                                              | 3                                          |                                                                                                                                                          | -55±3<br>25±2                                                                                                                                                                                        |
|    |                                               |                           |                                                                    |                                                                                                                                                                                                                                                                                                                                                                                                                                                                                                                                                              | 4                                          |                                                                                                                                                          | 125±3                                                                                                                                                                                                |
|    |                                               |                           |                                                                    |                                                                                                                                                                                                                                                                                                                                                                                                                                                                                                                                                              | 5                                          |                                                                                                                                                          | 25±2                                                                                                                                                                                                 |
| 10 | Adhesive Stre<br>Termination                  | ength of                  | No removal of the terminations or other defect should occur.       | Solder the capacitor on the test jig (glass epoxy board) shown in Fig.3 using an eutectic solder.  Then apply 10N force in parallel with the test jig for 10±1seconds. The soldering should be done either with an iron or using the reflow method and should be conducted with care so that the soldering is uniform and free of defects such as heat shock.                                                                                                                                                                                                |                                            | tectic solder.  be in parallel with the test jig for 10±1seconds.  d be done either with an iron or using the  should be conducted with care so that the |                                                                                                                                                                                                      |
| 11 | Vibration<br>Resistance                       | Appearance                | No defects or abnormalities.                                       |                                                                                                                                                                                                                                                                                                                                                                                                                                                                                                                                                              |                                            |                                                                                                                                                          | r on the test jig (glass epoxy board) in the inder the same conditions as (10).                                                                                                                      |
|    |                                               | Capacitance               | Within the specified tolerance.                                    | Th                                                                                                                                                                                                                                                                                                                                                                                                                                                                                                                                                           | e capacito                                 | r shoul                                                                                                                                                  | d be subjected to a simple harmonic motion                                                                                                                                                           |
|    |                                               | Q                         | 30pFmin. : Q≧1400                                                  |                                                                                                                                                                                                                                                                                                                                                                                                                                                                                                                                                              |                                            |                                                                                                                                                          | tude of 1.5mm, the frequency being varied he approximate limits of 10 and 55Hz.                                                                                                                      |
|    |                                               |                           | 30pFmax.: Q≧800+20C                                                |                                                                                                                                                                                                                                                                                                                                                                                                                                                                                                                                                              |                                            |                                                                                                                                                          | e, from 10 to 55Hz and return to 10Hz,                                                                                                                                                               |
|    |                                               |                           | C:NominalCapacitance (pF)                                          | should be traversed in approximately 1 minute.  This motion should be applied for a period of 2 hours in each 3 mutually perpendicular directions(total of 6 hours).                                                                                                                                                                                                                                                                                                                                                                                         |                                            | be applied for a period of 2 hours in each 3                                                                                                             |                                                                                                                                                                                                      |
| 12 | Deflection                                    |                           | No defects or abnormalities.                                       | Solder the capacitor on the test jig (glass epoxy board) show in Fig.1 using an eutectic solder.  Then apply a force in the direction shown in Fig 2 for 5±1sec. The soldering should be done by the reflow method and sho be conducted with care so that the soldering is uniform and free of defects such as heat shock.                                                                                                                                                                                                                                   |                                            | tectic solder.                                                                                                                                           |                                                                                                                                                                                                      |
|    |                                               | Capacitance<br>Change     | Within ±5% or ±0.5pF<br>(Whichever is larger)                      |                                                                                                                                                                                                                                                                                                                                                                                                                                                                                                                                                              |                                            | d be done by the reflow method and should care so that the soldering is uniform and                                                                      |                                                                                                                                                                                                      |
| 13 | Solderability<br>of Termination               | n                         | 75% of the terminations is to be soldered evenly and continuously. | an<br>Pro<br>Aft<br>2±                                                                                                                                                                                                                                                                                                                                                                                                                                                                                                                                       | d rosin (JI:<br>eheat at 80<br>ter preheat | S-K-590<br>0 to 120<br>ting, im<br>ds at 23                                                                                                              | tor in a solution of ethanol (JIS-K-8101) 02) (25% rosin in weight propotion). 0°C for 10 to 30 seconds. merse in an eutectic solder solution for 30±5°C or Sn-3.0Ag-0.5Cu solder solution t 245±5°C |

# ■SPECIFICATIONS AND TEST METHODS

| No       | lo Item             |                        | Specification                                                                    |                                                                                                                      |                                                     | Test Method                                                                                                                                                                                                                                                                                                                                                                                                                                                                                                                                                                                                                                                                                                                                                                                                                                                                                                                                                                                                                                                                                                                                                                                                                                                                                                                                                                                                                                                                                                                                                                                                                                                                                                                                                                                                                                                                                                                                                                                                                                                                                                                   |                     |        |  |
|----------|---------------------|------------------------|----------------------------------------------------------------------------------|----------------------------------------------------------------------------------------------------------------------|-----------------------------------------------------|-------------------------------------------------------------------------------------------------------------------------------------------------------------------------------------------------------------------------------------------------------------------------------------------------------------------------------------------------------------------------------------------------------------------------------------------------------------------------------------------------------------------------------------------------------------------------------------------------------------------------------------------------------------------------------------------------------------------------------------------------------------------------------------------------------------------------------------------------------------------------------------------------------------------------------------------------------------------------------------------------------------------------------------------------------------------------------------------------------------------------------------------------------------------------------------------------------------------------------------------------------------------------------------------------------------------------------------------------------------------------------------------------------------------------------------------------------------------------------------------------------------------------------------------------------------------------------------------------------------------------------------------------------------------------------------------------------------------------------------------------------------------------------------------------------------------------------------------------------------------------------------------------------------------------------------------------------------------------------------------------------------------------------------------------------------------------------------------------------------------------------|---------------------|--------|--|
|          | 4 Resistance to     |                        | The measured and observed characteristics should                                 |                                                                                                                      | Preheat the capacitor at 120 to 150°C for 1 minute. |                                                                                                                                                                                                                                                                                                                                                                                                                                                                                                                                                                                                                                                                                                                                                                                                                                                                                                                                                                                                                                                                                                                                                                                                                                                                                                                                                                                                                                                                                                                                                                                                                                                                                                                                                                                                                                                                                                                                                                                                                                                                                                                               |                     |        |  |
|          | Soldering Heat      |                        | satisfy the specifications in the following table.                               | lmm                                                                                                                  | erse                                                | the capacitor in an eutectic s                                                                                                                                                                                                                                                                                                                                                                                                                                                                                                                                                                                                                                                                                                                                                                                                                                                                                                                                                                                                                                                                                                                                                                                                                                                                                                                                                                                                                                                                                                                                                                                                                                                                                                                                                                                                                                                                                                                                                                                                                                                                                                | older solution or   |        |  |
|          |                     |                        | No defects or abnormalities.                                                     | Sn-3.0Ag-0.5Cu solder solution at 270±5°C for 10±0.5 seconds.  Set at room temperature for 24±2 hours, then measure. |                                                     |                                                                                                                                                                                                                                                                                                                                                                                                                                                                                                                                                                                                                                                                                                                                                                                                                                                                                                                                                                                                                                                                                                                                                                                                                                                                                                                                                                                                                                                                                                                                                                                                                                                                                                                                                                                                                                                                                                                                                                                                                                                                                                                               |                     |        |  |
|          |                     | Capacitance<br>Change  | Within ±2.5% or ±0.25 pF<br>(Whichever is larger)                                |                                                                                                                      |                                                     |                                                                                                                                                                                                                                                                                                                                                                                                                                                                                                                                                                                                                                                                                                                                                                                                                                                                                                                                                                                                                                                                                                                                                                                                                                                                                                                                                                                                                                                                                                                                                                                                                                                                                                                                                                                                                                                                                                                                                                                                                                                                                                                               |                     |        |  |
|          |                     | Q                      | 30pFmin.:Q≧1400<br>30pFmax.:Q≧800+20C<br>C:NominalCapacitance                    |                                                                                                                      |                                                     |                                                                                                                                                                                                                                                                                                                                                                                                                                                                                                                                                                                                                                                                                                                                                                                                                                                                                                                                                                                                                                                                                                                                                                                                                                                                                                                                                                                                                                                                                                                                                                                                                                                                                                                                                                                                                                                                                                                                                                                                                                                                                                                               |                     |        |  |
|          |                     | I.R.                   | More than 10,000MΩ                                                               |                                                                                                                      |                                                     |                                                                                                                                                                                                                                                                                                                                                                                                                                                                                                                                                                                                                                                                                                                                                                                                                                                                                                                                                                                                                                                                                                                                                                                                                                                                                                                                                                                                                                                                                                                                                                                                                                                                                                                                                                                                                                                                                                                                                                                                                                                                                                                               |                     |        |  |
|          |                     | Dielectric<br>Strength | No defects.                                                                      |                                                                                                                      |                                                     |                                                                                                                                                                                                                                                                                                                                                                                                                                                                                                                                                                                                                                                                                                                                                                                                                                                                                                                                                                                                                                                                                                                                                                                                                                                                                                                                                                                                                                                                                                                                                                                                                                                                                                                                                                                                                                                                                                                                                                                                                                                                                                                               |                     |        |  |
| 15       | Temperature         | <u> </u>               | The measured and observed characteristics should                                 | Fix t                                                                                                                | he ca                                               | pacitor to the supporting jig i                                                                                                                                                                                                                                                                                                                                                                                                                                                                                                                                                                                                                                                                                                                                                                                                                                                                                                                                                                                                                                                                                                                                                                                                                                                                                                                                                                                                                                                                                                                                                                                                                                                                                                                                                                                                                                                                                                                                                                                                                                                                                               | n the same mann     | er and |  |
| 1        | Cycle               |                        | satisfy the specifications in the following table.                               |                                                                                                                      |                                                     | same conditions as (10).                                                                                                                                                                                                                                                                                                                                                                                                                                                                                                                                                                                                                                                                                                                                                                                                                                                                                                                                                                                                                                                                                                                                                                                                                                                                                                                                                                                                                                                                                                                                                                                                                                                                                                                                                                                                                                                                                                                                                                                                                                                                                                      |                     |        |  |
|          |                     | Appearance             | No defects or abnormalities.                                                     |                                                                                                                      |                                                     | he five cycles according to the following table.                                                                                                                                                                                                                                                                                                                                                                                                                                                                                                                                                                                                                                                                                                                                                                                                                                                                                                                                                                                                                                                                                                                                                                                                                                                                                                                                                                                                                                                                                                                                                                                                                                                                                                                                                                                                                                                                                                                                                                                                                                                                              | ne four heat treatn | nents  |  |
|          |                     | Capacitance            | Within ±2.5% or ±0.25pF                                                          | Set t                                                                                                                | for 24                                              | ±2 hours at room temperatu                                                                                                                                                                                                                                                                                                                                                                                                                                                                                                                                                                                                                                                                                                                                                                                                                                                                                                                                                                                                                                                                                                                                                                                                                                                                                                                                                                                                                                                                                                                                                                                                                                                                                                                                                                                                                                                                                                                                                                                                                                                                                                    | re, then measure.   |        |  |
|          |                     | Change                 | (Whichever is larger)                                                            | Г                                                                                                                    | Step                                                | Temp.(°C)                                                                                                                                                                                                                                                                                                                                                                                                                                                                                                                                                                                                                                                                                                                                                                                                                                                                                                                                                                                                                                                                                                                                                                                                                                                                                                                                                                                                                                                                                                                                                                                                                                                                                                                                                                                                                                                                                                                                                                                                                                                                                                                     | Time (min.)         |        |  |
|          |                     |                        |                                                                                  | J⊢                                                                                                                   |                                                     | Min.                                                                                                                                                                                                                                                                                                                                                                                                                                                                                                                                                                                                                                                                                                                                                                                                                                                                                                                                                                                                                                                                                                                                                                                                                                                                                                                                                                                                                                                                                                                                                                                                                                                                                                                                                                                                                                                                                                                                                                                                                                                                                                                          |                     |        |  |
|          |                     | Q                      | 30pFmin. : Q≧1400                                                                | 1                                                                                                                    | 1                                                   | Operating Temp.+0/-3                                                                                                                                                                                                                                                                                                                                                                                                                                                                                                                                                                                                                                                                                                                                                                                                                                                                                                                                                                                                                                                                                                                                                                                                                                                                                                                                                                                                                                                                                                                                                                                                                                                                                                                                                                                                                                                                                                                                                                                                                                                                                                          | 30±3                |        |  |
|          |                     |                        | 30pFmax.: Q≧800+20C                                                              |                                                                                                                      | 2                                                   | Room Temp                                                                                                                                                                                                                                                                                                                                                                                                                                                                                                                                                                                                                                                                                                                                                                                                                                                                                                                                                                                                                                                                                                                                                                                                                                                                                                                                                                                                                                                                                                                                                                                                                                                                                                                                                                                                                                                                                                                                                                                                                                                                                                                     | 2 to 3              |        |  |
|          |                     |                        | C:NominalCapacitance                                                             | 41                                                                                                                   | з                                                   | Max.<br>Operating Temp.+3/-0                                                                                                                                                                                                                                                                                                                                                                                                                                                                                                                                                                                                                                                                                                                                                                                                                                                                                                                                                                                                                                                                                                                                                                                                                                                                                                                                                                                                                                                                                                                                                                                                                                                                                                                                                                                                                                                                                                                                                                                                                                                                                                  | 30±3                |        |  |
|          |                     | I.R.                   | More than $10,000M\Omega$                                                        |                                                                                                                      | 4                                                   | Room Temp                                                                                                                                                                                                                                                                                                                                                                                                                                                                                                                                                                                                                                                                                                                                                                                                                                                                                                                                                                                                                                                                                                                                                                                                                                                                                                                                                                                                                                                                                                                                                                                                                                                                                                                                                                                                                                                                                                                                                                                                                                                                                                                     | 2 to 3              |        |  |
|          |                     | Dielectric<br>Strength | No defects.                                                                      |                                                                                                                      |                                                     |                                                                                                                                                                                                                                                                                                                                                                                                                                                                                                                                                                                                                                                                                                                                                                                                                                                                                                                                                                                                                                                                                                                                                                                                                                                                                                                                                                                                                                                                                                                                                                                                                                                                                                                                                                                                                                                                                                                                                                                                                                                                                                                               |                     |        |  |
| 16       | Humidity            | •                      | The measured and observed characteristics should                                 |                                                                                                                      |                                                     | apacitor at 40±2°C and 90 to                                                                                                                                                                                                                                                                                                                                                                                                                                                                                                                                                                                                                                                                                                                                                                                                                                                                                                                                                                                                                                                                                                                                                                                                                                                                                                                                                                                                                                                                                                                                                                                                                                                                                                                                                                                                                                                                                                                                                                                                                                                                                                  | 95% humidity        |        |  |
|          | Steady State        |                        | satisfy the specifications in the following table.                               | _                                                                                                                    |                                                     | 2 hours.                                                                                                                                                                                                                                                                                                                                                                                                                                                                                                                                                                                                                                                                                                                                                                                                                                                                                                                                                                                                                                                                                                                                                                                                                                                                                                                                                                                                                                                                                                                                                                                                                                                                                                                                                                                                                                                                                                                                                                                                                                                                                                                      |                     |        |  |
|          |                     | ' '                    | No defects or abnormalities.                                                     |                                                                                                                      | nove a                                              | and set for 24±2 hours at roo<br>sure.                                                                                                                                                                                                                                                                                                                                                                                                                                                                                                                                                                                                                                                                                                                                                                                                                                                                                                                                                                                                                                                                                                                                                                                                                                                                                                                                                                                                                                                                                                                                                                                                                                                                                                                                                                                                                                                                                                                                                                                                                                                                                        | m temperature,      |        |  |
|          |                     |                        | Within ±5% or ±0.5pF                                                             |                                                                                                                      |                                                     |                                                                                                                                                                                                                                                                                                                                                                                                                                                                                                                                                                                                                                                                                                                                                                                                                                                                                                                                                                                                                                                                                                                                                                                                                                                                                                                                                                                                                                                                                                                                                                                                                                                                                                                                                                                                                                                                                                                                                                                                                                                                                                                               |                     |        |  |
|          |                     | Change                 | (Whichever is larger)                                                            |                                                                                                                      |                                                     |                                                                                                                                                                                                                                                                                                                                                                                                                                                                                                                                                                                                                                                                                                                                                                                                                                                                                                                                                                                                                                                                                                                                                                                                                                                                                                                                                                                                                                                                                                                                                                                                                                                                                                                                                                                                                                                                                                                                                                                                                                                                                                                               |                     |        |  |
|          |                     | Q                      | 30pF and over : Q≧350                                                            |                                                                                                                      |                                                     |                                                                                                                                                                                                                                                                                                                                                                                                                                                                                                                                                                                                                                                                                                                                                                                                                                                                                                                                                                                                                                                                                                                                                                                                                                                                                                                                                                                                                                                                                                                                                                                                                                                                                                                                                                                                                                                                                                                                                                                                                                                                                                                               |                     |        |  |
|          |                     |                        | 10pF and over, 30pF and below : Q≧275+5C/2                                       |                                                                                                                      |                                                     |                                                                                                                                                                                                                                                                                                                                                                                                                                                                                                                                                                                                                                                                                                                                                                                                                                                                                                                                                                                                                                                                                                                                                                                                                                                                                                                                                                                                                                                                                                                                                                                                                                                                                                                                                                                                                                                                                                                                                                                                                                                                                                                               |                     |        |  |
|          |                     |                        | 10pF and below : Q≧200+10C                                                       |                                                                                                                      |                                                     |                                                                                                                                                                                                                                                                                                                                                                                                                                                                                                                                                                                                                                                                                                                                                                                                                                                                                                                                                                                                                                                                                                                                                                                                                                                                                                                                                                                                                                                                                                                                                                                                                                                                                                                                                                                                                                                                                                                                                                                                                                                                                                                               |                     |        |  |
|          |                     |                        | C:Nominal Capacitance(pF)                                                        | _                                                                                                                    |                                                     |                                                                                                                                                                                                                                                                                                                                                                                                                                                                                                                                                                                                                                                                                                                                                                                                                                                                                                                                                                                                                                                                                                                                                                                                                                                                                                                                                                                                                                                                                                                                                                                                                                                                                                                                                                                                                                                                                                                                                                                                                                                                                                                               |                     |        |  |
| <u> </u> | I I consider to the | I.R.                   | More than 1,000MΩ                                                                | Δ                                                                                                                    | L . 41-                                             | roted voltone -t 40:000                                                                                                                                                                                                                                                                                                                                                                                                                                                                                                                                                                                                                                                                                                                                                                                                                                                                                                                                                                                                                                                                                                                                                                                                                                                                                                                                                                                                                                                                                                                                                                                                                                                                                                                                                                                                                                                                                                                                                                                                                                                                                                       | 00 to 050/ him 11   | :4     |  |
| 17       | Humidity Load       |                        | The measured and observed characteristics should                                 |                                                                                                                      |                                                     | rated voltage at 40±2°C and                                                                                                                                                                                                                                                                                                                                                                                                                                                                                                                                                                                                                                                                                                                                                                                                                                                                                                                                                                                                                                                                                                                                                                                                                                                                                                                                                                                                                                                                                                                                                                                                                                                                                                                                                                                                                                                                                                                                                                                                                                                                                                   | 90 to 95% numid     | щу     |  |
| 1        |                     | Annogranas             | satisfy the specifications in the following table.  No defects or abnormalities. |                                                                                                                      |                                                     | 2 hours.<br>and set for 24±2 hours at roo                                                                                                                                                                                                                                                                                                                                                                                                                                                                                                                                                                                                                                                                                                                                                                                                                                                                                                                                                                                                                                                                                                                                                                                                                                                                                                                                                                                                                                                                                                                                                                                                                                                                                                                                                                                                                                                                                                                                                                                                                                                                                     | m temprature the    | an.    |  |
|          |                     |                        |                                                                                  |                                                                                                                      |                                                     | The charge/discharge curre                                                                                                                                                                                                                                                                                                                                                                                                                                                                                                                                                                                                                                                                                                                                                                                                                                                                                                                                                                                                                                                                                                                                                                                                                                                                                                                                                                                                                                                                                                                                                                                                                                                                                                                                                                                                                                                                                                                                                                                                                                                                                                    |                     |        |  |
| 1        |                     |                        | Within ±7.5% or ±0.75pF                                                          |                                                                                                                      |                                                     |                                                                                                                                                                                                                                                                                                                                                                                                                                                                                                                                                                                                                                                                                                                                                                                                                                                                                                                                                                                                                                                                                                                                                                                                                                                                                                                                                                                                                                                                                                                                                                                                                                                                                                                                                                                                                                                                                                                                                                                                                                                                                                                               |                     |        |  |
| 1        |                     | Change                 | (Whichever is larger)  30pF and over : Q≧200                                     | -                                                                                                                    |                                                     |                                                                                                                                                                                                                                                                                                                                                                                                                                                                                                                                                                                                                                                                                                                                                                                                                                                                                                                                                                                                                                                                                                                                                                                                                                                                                                                                                                                                                                                                                                                                                                                                                                                                                                                                                                                                                                                                                                                                                                                                                                                                                                                               |                     |        |  |
| 1        |                     | Q                      | 30pF and over : Q≦200<br>30pF and below : Q≧100+10C/3                            |                                                                                                                      |                                                     |                                                                                                                                                                                                                                                                                                                                                                                                                                                                                                                                                                                                                                                                                                                                                                                                                                                                                                                                                                                                                                                                                                                                                                                                                                                                                                                                                                                                                                                                                                                                                                                                                                                                                                                                                                                                                                                                                                                                                                                                                                                                                                                               |                     |        |  |
|          |                     |                        | C:Nominal Capacitance(pF)                                                        |                                                                                                                      |                                                     |                                                                                                                                                                                                                                                                                                                                                                                                                                                                                                                                                                                                                                                                                                                                                                                                                                                                                                                                                                                                                                                                                                                                                                                                                                                                                                                                                                                                                                                                                                                                                                                                                                                                                                                                                                                                                                                                                                                                                                                                                                                                                                                               |                     |        |  |
| 1        |                     | I.R.                   | More than 500MΩ                                                                  | -                                                                                                                    |                                                     |                                                                                                                                                                                                                                                                                                                                                                                                                                                                                                                                                                                                                                                                                                                                                                                                                                                                                                                                                                                                                                                                                                                                                                                                                                                                                                                                                                                                                                                                                                                                                                                                                                                                                                                                                                                                                                                                                                                                                                                                                                                                                                                               |                     |        |  |
| 18       | High Tempera        |                        | The measured and observed characteristics should                                 | Appl                                                                                                                 | ly 150                                              | 0% of the rated voltage at the                                                                                                                                                                                                                                                                                                                                                                                                                                                                                                                                                                                                                                                                                                                                                                                                                                                                                                                                                                                                                                                                                                                                                                                                                                                                                                                                                                                                                                                                                                                                                                                                                                                                                                                                                                                                                                                                                                                                                                                                                                                                                                | maximun operat      | ing    |  |
| `        | Load                |                        | satisfy the specifications in the following table.                               |                                                                                                                      |                                                     | ure±3°C for 1000±12 hours.                                                                                                                                                                                                                                                                                                                                                                                                                                                                                                                                                                                                                                                                                                                                                                                                                                                                                                                                                                                                                                                                                                                                                                                                                                                                                                                                                                                                                                                                                                                                                                                                                                                                                                                                                                                                                                                                                                                                                                                                                                                                                                    | -,                  | -      |  |
|          |                     | Appearance             | No defects or abnormalities.                                                     | Set 1                                                                                                                | for 24                                              | ±2 hours at room temperature description to the state of |                     |        |  |
|          |                     | Capacitance            | Within ±3% or ±0.3pF                                                             | ┧。                                                                                                                   |                                                     | ,                                                                                                                                                                                                                                                                                                                                                                                                                                                                                                                                                                                                                                                                                                                                                                                                                                                                                                                                                                                                                                                                                                                                                                                                                                                                                                                                                                                                                                                                                                                                                                                                                                                                                                                                                                                                                                                                                                                                                                                                                                                                                                                             |                     |        |  |
|          |                     | Change                 | (Whichever is larger)                                                            |                                                                                                                      |                                                     |                                                                                                                                                                                                                                                                                                                                                                                                                                                                                                                                                                                                                                                                                                                                                                                                                                                                                                                                                                                                                                                                                                                                                                                                                                                                                                                                                                                                                                                                                                                                                                                                                                                                                                                                                                                                                                                                                                                                                                                                                                                                                                                               |                     |        |  |
|          |                     | Q                      | 30pF and over : Q≧350                                                            | 1                                                                                                                    |                                                     |                                                                                                                                                                                                                                                                                                                                                                                                                                                                                                                                                                                                                                                                                                                                                                                                                                                                                                                                                                                                                                                                                                                                                                                                                                                                                                                                                                                                                                                                                                                                                                                                                                                                                                                                                                                                                                                                                                                                                                                                                                                                                                                               |                     |        |  |
|          |                     |                        | 10pF and over, 30pF and below : Q≧275+5C/2                                       |                                                                                                                      |                                                     |                                                                                                                                                                                                                                                                                                                                                                                                                                                                                                                                                                                                                                                                                                                                                                                                                                                                                                                                                                                                                                                                                                                                                                                                                                                                                                                                                                                                                                                                                                                                                                                                                                                                                                                                                                                                                                                                                                                                                                                                                                                                                                                               |                     |        |  |
|          |                     |                        | 10pF and below : Q≧200+10C                                                       |                                                                                                                      |                                                     |                                                                                                                                                                                                                                                                                                                                                                                                                                                                                                                                                                                                                                                                                                                                                                                                                                                                                                                                                                                                                                                                                                                                                                                                                                                                                                                                                                                                                                                                                                                                                                                                                                                                                                                                                                                                                                                                                                                                                                                                                                                                                                                               |                     |        |  |
|          |                     |                        | C:Nominal Capacitance(pF)                                                        |                                                                                                                      |                                                     |                                                                                                                                                                                                                                                                                                                                                                                                                                                                                                                                                                                                                                                                                                                                                                                                                                                                                                                                                                                                                                                                                                                                                                                                                                                                                                                                                                                                                                                                                                                                                                                                                                                                                                                                                                                                                                                                                                                                                                                                                                                                                                                               |                     |        |  |
| L        |                     | I.R.                   | More than 1,000MΩ                                                                | L                                                                                                                    |                                                     |                                                                                                                                                                                                                                                                                                                                                                                                                                                                                                                                                                                                                                                                                                                                                                                                                                                                                                                                                                                                                                                                                                                                                                                                                                                                                                                                                                                                                                                                                                                                                                                                                                                                                                                                                                                                                                                                                                                                                                                                                                                                                                                               |                     |        |  |
|          |                     |                        |                                                                                  |                                                                                                                      | _                                                   |                                                                                                                                                                                                                                                                                                                                                                                                                                                                                                                                                                                                                                                                                                                                                                                                                                                                                                                                                                                                                                                                                                                                                                                                                                                                                                                                                                                                                                                                                                                                                                                                                                                                                                                                                                                                                                                                                                                                                                                                                                                                                                                               |                     |        |  |

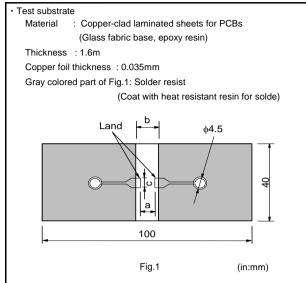
#### Table A-1

| • |       | •              |                                  |       |       |       |       |       |  |
|---|-------|----------------|----------------------------------|-------|-------|-------|-------|-------|--|
|   |       | Nominal Values | Capacitance Change from 25°C (%) |       |       |       |       |       |  |
|   | Char. | (ppm/°C) *     | -55°C                            |       | -30°C |       | -10°C |       |  |
|   | 1     | (ppm/°C)       | Max.                             | Min.  | Max.  | Min.  | Max.  | Min.  |  |
|   | 5C    | 0±30           | 0. 58                            | -0.24 | 0.40  | -0.17 | 0.25  | -0.11 |  |

<sup>\*</sup> Nominal values denote the temperature coefficient within a range of 25°C to 125°C (for 5C)

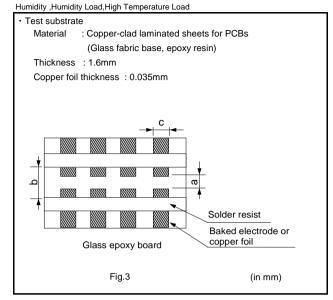
#### ■SPECIFICATIONS AND TEST METHODS

Test method : Deflection

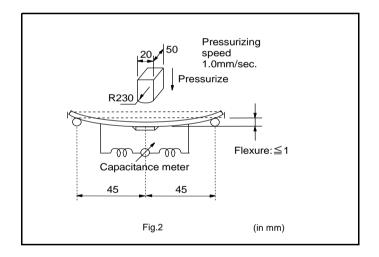


| Туре  | а   | b   | С   |
|-------|-----|-----|-----|
| GQM22 | 2.2 | 5.0 | 2.9 |

 $\label{thm:local_def} \mbox{Adhesive Strength of Termination, Vibration Resistance,} \mbox{Temperature Cycle,} \\$ 



| Туре  | а   | b   | С   |
|-------|-----|-----|-----|
| GQM22 | 2.2 | 5.0 | 2.9 |



# 1.Tape Carrier Packaging(Packaging Code:D/E/L/J/F/K) 1.1 Minimum Quantity(pcs./reel)

|       | φ180m      | nm reel      | φ330m      | nm reel      |
|-------|------------|--------------|------------|--------------|
| Type  | Paper Tape | Plastic Tape | Paper Tape | Plastic Tape |
|       | Code:D/E   | Code:L       | Code:J/ F  | Code:K       |
| GQM18 | 4000       |              | 10000      |              |
| GQM2  | 4000       |              | 10000      |              |
| GQM2  |            | 1000         |            | 4000         |

# 1.2 Dimensions of Tape

(1)GQM18/21

(in mm)



| Code | GQM18    | GQM21     |
|------|----------|-----------|
| Α    | 1.05±0.1 | 1.55±0.15 |
| В    | 1.85±0.1 | 2.3±0.15  |

# (2)GQM22



| Code | GQM22 |                |
|------|-------|----------------|
| Α    | 2.8*  |                |
| В    | 3.5*  | *Nominal Value |

(in mm)

Fig.1 Package Chips



Fig.2 Dimensions of Reel



Fig.3 Taping Diagram



- 1.3 Tapes for capacitors are wound clockwise shown in Fig.3. (The sprocket holes are to the right as the tape is pulled toward the user.)
- 1.4 Part of the leader and part of the vacant section are attached as follows.



- 1.5 Accumulate pitch: 10 of sprocket holes pitch = 40±0.3mm
- 1.6 Chip in the tape is enclosed by top tape and bottom tape as shown in Fig.1.
- 1.7 The top tape and base tape are not attached at the end of the tape for a minimum of 5 pitches.
- 1.8 There are no jointing for top tape and bottom tape.
- 1.9 There are no fuzz in the cavity.
- 1.10 Break down force of top tape : 5N min.

  Break down force of bottom tape : 5N min. (Only a bottom tape existence)
- 1.11 Reel is made by resin and appeaser and dimension is shown in Fig 1.

  There are possibly to change the material and dimension due to some impairment.
- 1.12 Peeling off force: 0.1N to 0.6N in the direction as shown below.



1.13 Label that show the customer part number, our part number, our company name, inspection number and quantity, will be put in outside of reel.

#### ■ Limitation of use

Please contact our sales representatives or product engineers before using our products for the applications listed below which require of our products for other applications than specified in this product.

- ①Aircraft equipment ②Aerospace equipment ③Undersea equipment ④Power plant control equipment
- ⑤Medical equipment ⑥Transportation equipment(vehicles,trains,ships,etc.) ⑦Traffic signal equipment
- (8) Disaster prevention / crime prevention equipment (9) Data-processing equipment
- (1) Application of similar complexity and/or requirements to the applications listed in the above

#### ■ Storage and Operation condition

- 1. The performance of chip monolithic ceramic capacitors may be affected by the storage conditions.
- 1-1. Store capacitors in the following conditions: Temperature of +5°C to +40°C and a Relative Humidity of 20% to 70%.
- (1) Sunlight, dust, rapid temperature changes, corrosive gas atmosphere or high temperature and humidity conditions during storage may affect the solderability and the packaging performance Please use product within six months of receipt.
- (2) Please confirm solderability before using after six months. Store the capacitors without opening the original bag. Even if the storage period is short, do not exceed the specified atmospheric conditions.
- 1-2. Corrosive gas can react with the termination (external) electrodes or lead wires of capacitors, and result in poor solderability. Do not store the capacitors in an atmosphere consisting of corrosive gas (e.g., hydrogen sulfide, sulfur dioxide, chlorine, ammonia gas etc.).
- 1-3. Due to moisture condensation caused by rapid humidity changes, or the photochemical change caused by direct sunlight on the terminal electrodes and/or the resin/epoxy coatings, the solderability and electrical performance may deteriorate. Do not store capacitors under direct sunlight or in high huimidity conditions

#### ■ Rating

#### **1.Temperature Dependent Characteristics**

- 1. The electrical characteristics of the capacitor can change with temperature.
- 1-1. For capacitors having larger temperature dependency, the capacitance may change with temperature chan The following actions are recommended in order to insure suitable capacitance values.
- (1) Select a suitable capacitance for the operating temperature range.
- (2) The capacitance may change within the rated temperature.
  - When you use a high dielectric constant type capacitors in a circuit that needs a tight (narrow) capacitance tolerance.

Example: a time constant circuit., please carefully consider the characteristics of these capacitors, such as their aging, voltage, and temperature characteristics.

And check capacitors using your actual appliances at the intended environment and operating conditions.

☐ Typical temperature characteristics Char.R6 (X5R)







☐ Typical temperature characteristics Char.F5 (Y5V)



#### 2.Measurement of Capacitance

- 1. Measure capacitance with the voltage and the frequency specified in the product specifications.
- 1-1. The output voltage of the measuring equipment may decrease when capacitance is high occasionally. Please confirm whether a prescribed measured voltage is impressed to the capacitor.
- 1-2. The capacitance values of high dielectric constant type capacitors change depending on the AC voltage applied.

Please consider the AC voltage characteristics when selecting a capacitor to be used in a AC circuit.

#### 3.Applied Voltage

- 1. Do not apply a voltage to the capacitor that exceeds the rated voltage as called-out in the specifications.
- 1-1. Applied voltage between the terminals of a capacitor shall be less than or equal to the rated voltage.
- (1) When AC voltage is superimposed on DC voltage, the zero-to-peak voltage shall not exceed the rated DC voltage.
  - When AC voltage or pulse voltage is applied, the peak-to-peak voltage shall not exceed the rated DC voltage.
- (2) Abnormal voltages (surge voltage, static electricity, pulse voltage, etc.) shall not exceed the rated DC voltage.

Typical voltage applied to the DC capacitor

DC voltage

DC voltage

AC voltage

Pulse voltage

Pulse voltage

(E: Maximum possible applied voltage.)

#### 1-2. Influence of overvoltage

Overvoltage that is applied to the capacitor may result in an electrical short circuit caused by the breakdown of the internal dielectric layers.

The time duration until breakdown depends on the applied voltage and the ambient temperature.

#### 4. Applied Voltage and Self-heating Temperature

- 1. When the capacitor is used in a high-frequency voltage, pulse voltage, application, be sure to take into account self-heating may be caused by resistant factors of the capacitor.
- 1-1. The load should be contained to the level such that when measuring at atomospheric temperature of 25°C, the product's self-heating remains below 20°C and surface temperature of the capacitor in the actual circuit remains wiyhin the maximum operating temperature.

#### 5. DC Voltage and AC Voltage Characteristic

1. The capacitance value of a high dielectric constant type capacitor changes depending on the DC voltage applied.

Please consider the DC voltage characteristics when a capacitor is selected for use in a DC circuit.

1-1. The capacitance of ceramic capacitors may change sharply depending on the applied voltage. (See figure)

Please confirm the following in order to secure the capacitance.

- (1) Whether the capacitance change caused by the applied voltage is within the range allowed or not.
- □ DC voltage characteristics
- (2) In the DC voltage characteristics, the rate of capacitance change becomes larger as voltage increases. Even if the applied voltage is below the rated voltage. When a high dielectric constant type capacitor is in a circuit that needs a tight (narrow) capacitance tolerance. Example: a time constant circuit., please carefully consider the characteristics of these capacitors, such as their aging, voltage, and temperature characteristics. And check capacitors using your actual appliances at the intended environment and operating conditions.



2. The capacitance values of high dielectric constant type capacitors change depending on the AC voltage applied. Please consider the AC voltage characteristics when selecting a capacitor to be used in a AC circuit.





#### 6. Capacitance Aging

1. The high dielectric constant type capacitors have the characteristic in which the capacitance value decreases with passage of time.

When you use a high dielectric constant type capacitors in a circuit that needs a tight (narrow) capacitance tolerance. Example: a time constant circuit., please carefully consider the characteristics of these capacitors, such as their aging, voltage, and temperature characteristics.

And check capacitors using your actual appliances at the intended environment and operating conditions.



#### 7. Vibration and Shock

- 1. Please confirm the kind of vibration and/or shock, its condition, and any generation of resonance.

  Please mount the capacitor so as not to generate resonance, and do not allow any impact on the terminals.
- 2. Mechanical shock due to falling may cause damage or a crack in the dielectric material of the capacitor. Do not use a fallen capacitor because the quality and reliability may be deteriorated.



3. When printed circuit boards are piled up or handled, the corners of another printed circuit board should not be allowed to hit the capacitor in order to avoid a crack or other damage to the capacitor.



#### Soldering and Mounting

#### **1.Mounting Position**

- 1. Confirm the best mounting position and direction that minimizes the stress imposed on the capacitor during flexing or bending the printed circuit board.
- 1-1. Choose a mounting position that minimizes the stress imposed on the chip during flexing or bending of the board.









Locate chip horizontal to the direction in which stress acts

[Chip Mounting Close to Board Separation Point]



Chip arrangement Worst A-C-(B~D) Best

#### 2.Information before mounting

- 1. Do Not re-use capacitors that were removed from the equipment.
- 2. Confirm capacitance characteristics under actual applied voltage.
- 3. Confirm the mechanical stress under actual process and equipment use.
- 4. Confirm the rated capacitance, rated voltage and other electrical characteristics before assembly.
- 5. Prior to use, confirm the Solderability for the capacitors that were in long-term storage.
- 6. Prior to measuring capacitance, carry out a heat treatment for capacitors that were in long-term storage.
- 7.The use of Sn-Zn based solder will deteriorate the reliability of the MLCC.

  Please contact our sales representative or product engineers on the use of Sn-Zn based solder in advance.

#### 3. Maintenance of the Mounting (pick and place) Machine

- 1. Make sure that the following excessive forces are not applied to the capacitors.
- 1-1. In mounting the capacitors on the printed circuit board, any bending force against them shall be kept to a minimum to prevent them from any bending damage or cracking. Please take into account the following precautions and recommendations for use in your process.
- (1) Adjust the lowest position of the pickup nozzle so as not to bend the printed circuit board.
- (2) Adjust the nozzle pressure within a static load of 1N to 3N during mounting.



2.Dirt particles and dust accumulated between the suction nozzle and the cylinder inner wall prevent the nozzle from moving smoothly. This imposes greater force upon the chip during mounting, causing cracked chips. Also the locating claw, when worn out, imposes uneven forces on the chip when positioning, causing cracked chips. The suction nozzle and the locating claw must be maintained, checked and replaced periodically.

#### 4-1.Reflow Soldering

- 1. When sudden heat is applied to the components, the mechanical strength of the components will decrease because a sudden temperature change causes deformation inside the components. In order to prevent mechanical damage to the components, preheating is required for both the components and the PCB board. Preheating conditions are shown in table 1. It is required to keep the temperature differential between the solder and the components surface (ΔT) as small as possible.
- Solderability of Tin plating termination chips might be deteriorated when a low temperature soldering profile where the peak solder temperature is below the melting point of Tin is used. Please confirm the Solderability of Tin plated termination chips before use.
- 3. When components are immersed in solvent after mounting, be sure to maintain the temperature difference ( $\Delta T$ ) between the component and the solvent within the range shown in the table 1.

Table 1

| Part Number | Temperature Differential |
|-------------|--------------------------|
| GQM18/21    | ΔΤ≦190°C                 |
| GQM22       | ΔΤ≦130°C                 |

#### **Recommended Conditions**

|                  | Pb-Sn Solder    |              | Lead Free Solder |
|------------------|-----------------|--------------|------------------|
|                  | Infrared Reflow | Vapor Reflow |                  |
| Peak Temperature | 230∼250°C       | 230~240°C    | 240∼260°C        |
| Atmosphere       | Air             | Air          | Air or N2        |

Pb-Sn Solder: Sn-37Pb Lead Free Solder: Sn-3.0Ag-0.5Cu

#### [Standard Conditions for Reflow Soldering]





#### Vapor Reflow



#### [Allowable Soldering Temperature and Time]



In case of repeated soldering, the accumulated soldering time must be within the range shown above.

#### 4. Optimum Solder Amount for Reflow Soldering

- 4-1. Overly thick application of solder paste results in a excessive solder fillet height. This makes the chip more susceptible to mechanical and thermal stress on the board and may cause the chips to crack.
- 4-2. Too little solder paste results in a lack of adhesive strength on the outer electrode, which may result in chips breaking loose from the PCB.
- 4-3. Make sure the solder has been applied smoothly to the end surface to a height of 0.2mm min.

Inverting the PCB Make sure not to impose any abnormal mechanical shocks to the PCB.



in section

#### 4-2.Flow Soldering

- 1. When sudden heat is applied to the components, the mechanical strength of the components will decrease because a sudden temperature change causes deformation inside the components. In order to prevent mechanical damage in the components, preheating should be required for both of the components and the PCB board. Preheating conditions are shown in table 2. It is required to keep temperature differential between the solder and the components surface (ΔT) as small as possible.
- 2. Excessively long soldering time or high soldering temperature can result in leaching of the outer electrodes, causing poor adhesion or a reduction in capacitance value due to loss of contact between electrodes and end termination.
- 3. When components are immersed in solvent after mounting, be sure to maintain the temperature difference ( $\Delta T$ ) between the component and solvent within the range shown in the table 2.
- 4. Do not apply flow soldering to GQM22 Series.

Table 2

| 7 0.00 10   |                          |  |
|-------------|--------------------------|--|
| Part Number | Temperature Differential |  |
| GQM18/21/31 | ΔΤ≦150°C                 |  |

#### Recommended Conditions

Pb-Sn Solder: Sn-37Pb

|                             | Pb-Sn Solder | _ead Free Solder |
|-----------------------------|--------------|------------------|
| Preheating Peak Temperature | 90~110°C     | 100~120℃         |
| Soldering Peak Temperature  | 240~250°C    | 250∼260°C        |
| Atmosphere                  | Air          | N2               |

Lead Free Solder: Sn-3.0Ag-0.5Cu

5. Optimum Solder Amount for Flow Soldering

5-1. The top of the solder fillet should be lower than the thickness of components. If the solder amount is excessive, the risk of cracking is higher during board bending or any other stressful condition.

#### [Standard Conditions for Flow Soldering]



[Allowable Soldering Temperature and Time]



In case of repeated soldering, the accumulated soldering time must be within the range shown above.



#### 4-3. Correction with a Soldering Iron

- 1. When sudden heat is applied to the components when using a soldering iron, the mechanical strength of the components will decrease because the extreme temperature change can cause deformations inside the components. In order to prevent mechanical damage to the components, preheating is required for both the components and the PCB board. Preheating conditions, (The "Temperature of the Soldering Iron tip", "Preheating Temperature", "Temperature Differential" between the iron tip and the components and the PCB), should be within the conditions of table 3. It is required to keep the temperature differential between the soldering Iron and the component surfaces (ΔT) as small as possible.
- 2. After soldering, do not allow the component/PCB to rapidly cool down.
- The operating time for the re-working should be as short as possible. When re-working time is too long, it may cause solder leaching, and that will cause a reduction in the adhesive strength of the terminations.

Table 3

| Part Number | Temperature of Soldering Iron tip | Preheating<br>Temperature | Temperature<br>Differential<br>(ΔT) | Atmosphere |
|-------------|-----------------------------------|---------------------------|-------------------------------------|------------|
| GQM18/21    | 350°C max.                        | 150°C min.                | ΔT≦190°C                            | Air        |
| GQM22       | 280°C max.                        | 150°C min.                | ΔT≦130°C                            | Air        |

<sup>\*</sup>Applicable for both Pb-Sn and Lead Free Solder.

Pb-Sn Solder: Sn-37Pb

Lead Free Solder: Sn-3.0Ag-0.5Cu

- 4. Optimum Solder amount when re-working with a Soldering Iron
- 4-1. In case of sizes smaller than 0603, (GQM18), the top of the solder fillet should be lower than 2/3's of the thickness of the component or 0.5mm whichever is smaller. In case of 0805 and larger sizes, (GQM21/22), the top of the solder fillet should be lower than 2/3's of the thickness of the component. If the solder amount is excessive, the risk of cracking is higher during board bending or under any other stressful condition.



- in section
- 4-2. A Soldering iron with a tip of ø3mm or smaller should be used. It is also necessary to keep the soldering iron from touching the components during the re-work.
- 4-3. Solder wire with Ø0.5mm or smaller is required for soldering.

#### **4-4.Leaded Component Insertion**

 If the PCB is flexed when leaded components (such as transformers and ICs) are being mounted, chips may crack and solder joints may break.
 Before mounting leaded components, support the PCB using backup pins or special jigs to prevent warping.

#### 5.Washing

Excessive ultrasonic oscillation during cleaning can cause the PCBs to resonate, resulting in cracked chips or broken solder joints. Take note not to vibrate PCBs.

#### **6.Electrical Test on Printed Circuit Board**

- 1. Confirm position of the support pin or specific jig, when inspecting the electrical performance of a capacitor after mounting on the printed circuit board.
- 1-1. Avoid bending printed circuit board by the pressure of a test pin, etc.

  The thrusting force of the test probe can flex the PCB, resulting in cracked chips or open solder joints.

  Provide support pins on the back side of the PCB to prevent warping or flexing.
- 1-2. Avoid vibration of the board by shock when a test pin contacts a printed circuit board.



#### 7.Printed Circuit Board Cropping

- 1. After mounting a capacitor on a printed circuit board, do not apply any stress to the capacitor that is caused by bending or twisting the board.
- 1-1. In cropping the board, the stress as shown right may cause the capacitor to crack. Try not to apply this type of stress to a capacitor.



- 2. Check of the cropping method for the printed circuit board in advance.
- 2-1. Printed circuit board cropping shall be carried out by using a jig or an apparatus to prevent the mechanical stress which can occur to the board.
  - (1) Example of a suitable jig

Recommended example: the board should be pushed as close to the near the cropping jig as possible and from the back side of board in order to minimize the compressive stress applied to capacitor. Not recommended example\* when the board is pushed at a point far from the cropping jig and from the front side of board as below, the capacitor may form a crack caused by the tensile stress applied to capacitor.



(2) Example of a suitable machine

An outline of a printed circuit board cropping machine is shown as follows. Along the lines with the V-grooves on printed circuit board, the top and bottom blades are aligned to one another when cropping the board.

The misalignment of the position between top and bottom blades may cause the capacitor to crack.





#### Others

#### 1. Under Operation of Equipment

- 1-1. Do not touch a capacitor directly with bare hands during operation in order to avoid the danger of a electric shock.
- 1-2. Do not allow the terminals of a capacitor to come in contact with any conductive objects (short-circuit). Do not expose a capacitor to a conductive liquid, inducing any acid or alkali solutions.
- 1-3. Confirm the environment in which the equipment will operation is under the specified conditions.
  - Do not use the equipment under the following environment.
  - (1) Being spattered with water or oil.
  - (2) Being exposed to direct sunlight.
  - (3) Being exposed to Ozone, ultraviolet rays or radiation.
  - (4) Being exposed to toxic gas (e.g., hydrogen sulfide, sulfur dioxide, chlorine, ammonia gas etc.)
  - (5) Any vibrations or mechanical shocks exceeding the specified limits.
  - (6) Moisture condensing environments.
- 1-4. Use damp proof countermeasures if using under any conditions that can cause condensation.

#### 2. Others

#### 2-1. In an Emergency

- (1) If the equipment should generate smoke, fire or smell, immediately turn off or unplug the equipment. If the equipment is not turned off or unplugged, the hazards may be worsened by supplying continuous power.
- (2) In this type of situation, do not allow face and hands to come in contact with the capacitor or burns may be caused by the capacitors high temperature.

#### 2-2. Disposal of waste

When capacitors are disposed, they must be burned or buried by the industrial waste vender with the appropriate licenses.

#### 2-3. Circuit Design

GQM Series capacitors in this specification are not safety recognized products.

And do not use for general power supplies and lighting.

#### 2-4. Remarks

Failure to follow the cautions may result, worst case, in a short circuit and smoking when the product is used.

The above notices are for standard applications and conditions. Contact us when the products are used in special mounting conditions.

Select optimum conditions for operation as they determine the reliability of the product after assembly. The data herein are given in typical values, not guaranteed ratings.

#### Rating

#### **1.Operating Temperature**

- 1. The operating temperature limit depends on the capacitor.
- 1-1.Do not apply temperatures exceeding the upper operating temperature.

It is necessary to select a capacitor with a suitable rated temperature which will cover the operating temperature range.

Also it is necessary to consider the temperature distribution in equipment and the seasonal temperature variable factor.

1-2. Consider the self-heating of the capacitor

The surface temperature of the capacitor shall be the upper operating temperature or less when including the self-heating factors.

#### 2. Atmosphere surroundings (gaseous and liquid)

- 1. Restriction on the operating environment of capacitors.
- 1-1. The capacitor, when used in the above, unsuitable, operating environments may deteriorate due to the corrosion of the terminations and the penetration of moisture into the capacitor.
- 1-2. The same phenomenon as the above may occur when the electrodes or terminals of the capacitor are subject to moisture condensation.
- 1-3. The deterioration of characteristics and insulation resistance due to the oxidization or corrosion of terminal electrodes may result in breakdown when the capacitor is exposed to corrosive or volatile gases or solvents for long periods of time.

#### 3.Piezo-electric Phenomenon

1. When using high dielectric constant type capacitors in AC or pulse circuits, the capacitor itself vibrates at specific frequencies and noise may be generated.

Moreover, when the mechanical vibration or shock is added to capacitor, noise may occur.

### ■ Soldering and Mounting

#### 1.PCB Design

- 1. Notice for Pattern Forms
- 1-1. Unlike leaded components, chip components are susceptible to flexing stresses since they are mounted directly on the substrate.

They are also more sensitive to mechanical and thermal stresses than leaded components. Excess solder fillet height can multiply these stresses and cause chip cracking. When designing substrates, take land patterns and dimensions into consideration to eliminate the possibility of excess solder fillet height.

1-2. There is a possibility of chip crack caused by PCB expansion/contraction with heat.

Because stress for chip is different depend on PCB material and structure. Especially metal PCB such as alumina has a greater risk of chip crack because of large difference of thermal expansion coefficient. In case of chip below 0402 size, there is also the same possibility of crack with a single-layered glass epoxy board.

#### Pattern Forms

| T ditem T offins                                        | Prohibited                                | Correct       |  |
|---------------------------------------------------------|-------------------------------------------|---------------|--|
| Placing Close to Chassis                                | Chassis Solder (ground) Electrode Pattern | Solder Resist |  |
| Placing of Chip<br>Components<br>and Leaded Components  | Lead Wire                                 | Solder Resist |  |
| Placing of Leaded<br>Components<br>after Chip Component | Soldering Iron Lead Wire                  | Solder Resist |  |
| Lateral Mounting                                        |                                           | Solder Resist |  |

#### 2. Land Dimensions

2-1. Chip capacitor can be cracked due to the stress of PCB bending / etc if the land area is larger than needed and has an excess amount of solder.

Please refer to the land dimensions in table 1 for flow soldering, table 2 for reflow soldering.



Please confirm the suitable land dimension by evaluating of the actual SET / PCB.

Table 1 Flow Soldering Method

| Table 11 lett Geldering Wether |            |         |         |         |
|--------------------------------|------------|---------|---------|---------|
| Dimensions Part Number         | Chip (L×W) | а       | b       | С       |
| GQM18                          | 1.6×0.8    | 0.6~1.0 | 0.8~0.9 | 0.6~0.8 |
| GQM21                          | 2.0×1.25   | 1.0~1.2 | 0.9~1.0 | 0.8~1.1 |
|                                |            |         |         | (in mm) |

(ın mm

Table 2 Reflow Soldering Method

| Table 2 Renew Coldering Method |            |         |         |         |
|--------------------------------|------------|---------|---------|---------|
| Dimensions<br>Part Number      | Chip (L×W) | а       | b       | С       |
| GQM18                          | 1.6×0.8    | 0.6~0.8 | 0.6~0.7 | 0.6~0.8 |
| GQM21                          | 2.0×1.25   | 1.0~1.2 | 0.6~0.7 | 0.8~1.1 |
| GQM22                          | 2.8×2.8    | 2.2~2.5 | 0.8~1.0 | 1.9~2.3 |

(in mm)

#### 2.Adhesive Application

 Thin or insufficient adhesive can cause the chips to loosen or become disconnected during flow soldering.
 The amount of adhesive must be more than dimension c, shown in the drawing at right, to obtain the correct bonding strength.

The chip's electrode thickness and land thickness must also be taken into consideration.



- 2. Low viscosity adhesive can cause chips to slip after mounting. The adhesive must have a viscosity of 5000Pa s (500ps) min. (at 25°C)
- 3. Adhesive Coverage

| Part Number | Adhesive Coverage* |
|-------------|--------------------|
| GQM18       | 0.05mg min.        |
| GQM21       | 0.1mg min.         |

\*Nominal Value

4. Do not apply flow soldering to GQM22 Series.

#### 3.Adhesive Curing

1. Insufficient curing of the adhesive can cause chips to disconnect during flow soldering and causes deterioration in the insulation resistance between the outer electrodes due to moisture absorption. Control curing temperature and time in order to prevent insufficient hardening.

#### 4.Flux Application

- 1. An excessive amount of flux generates a large quantity of flux gas, which can cause a deterioration of Solderability.
  - So apply flux thinly and evenly throughout. (A foaming system is generally used for flow soldering).
- 2. Flux containing too a high percentage of halide may cause corrosion of the outer electrodes unless there is sufficient cleaning. Use flux with a halide content of 0.2% max.
- 3. Do not use strong acidic flux.
- Do not use water-soluble flux.
   (\*Water-soluble flux can be defined as non rosin type flux including wash-type flux and non-wash-type flux.)

#### 5.Flow Soldering

Set temperature and time to ensure that leaching of the outer electrode does not exceed 25% of the chip end area as a single chip (full length of the edge A-B-C-D shown right) and 25% of the length A-B shown below as mounted on substrate.



#### 6.Washing

- 1. Please evaluate a capacitor by actual cleaning equipment and condition surely for confirming the quality and select the applicable solvent.
- 2. Unsuitable cleaning solvent may leave residual flux, other foreign substances, causing deterioration of electrical characteristics and the reliability of the capacitors.
- 3. Select the proper cleaning conditions.
- 3-1. Improper cleaning conditions (excessive or insufficient) may result in the deterioration of the performance of the capacitors.

#### 7.Coating

 A crack may be caused in the capacitor due to the stress of the thermal contraction of the resin during curing process.

The stress is affected by the amount of resin and curing contraction.

Select a resin with small curing contraction.

The difference in the thermal expansion coefficient between a coating resin or a molding resin and capacitor may cause the destruction and deterioration of the capacitor such as a crack or peeling, and lead to the deterioration of insulation resistance or dielectric breakdown.

Select a resin for which the thermal expansion coefficient is as close to that of capacitor as possible.

A silicone resin can be used as an under-coating to buffer against the stress.

Select a resin that is less hygroscopic.

Using hygroscopic resins under high humidity conditions may cause the deterioration of the insulation resistance of a capacitor.

An epoxy resin can be used as a less hygroscopic resin.

#### ■ Others

#### 1.Transportation

- 1. The performance of a capacitor may be affected by the conditions during transportation.
- 1-1. The capacitors shall be protected against excessive temperature, humidity and mechanical force during transportation.
  - (1) Climatic condition
    - low air temperature : −40°C
    - change of temperature air/air : −25°C/+25°C
    - low air pressure: 30 kPa
    - change of air pressure : 6 kPa/min
  - (2) Mechanical condition

Transportation shall be done in such a way that the boxes are not deformed and forces are not directly passed on to the inner packaging.

- 1-2. Do not apply excessive vibration, shock, and pressure to the capacitor.
- (1) When excessive mechanical shock or pressure is applied to a capacitor, chipping or cracking may occur in the ceramic body of the capacitor.
- (2) When a sharp edge of an air driver, a soldering iron, tweezers, a chassis, etc. impacts strongly on the surface of capacitor, the capacitor may crack and short-circuit.
- 1-3. Do not use a capacitor to which excessive shock was applied by dropping etc. The capacitor dropped accidentally during processing may be damaged.

#### **△ NOTE**

- 1.Please make sure that your product has been evaluated in view of your specifications with our product being mounted to your product.
- 2. Your are requested not to use our product deviating from this product specification.
- 3.We consider it not appropriate to include any terms and conditions with regard to the business transaction in the product specifications, drawings or other technical documents. Therefore, if your technical documents as above include such terms and conditions such as warranty clause, product liability clause, or intellectual property infringement liability clause, they will be deemed to be invalid.